

Annex 7.13 to the Applicants response to the Procedural Deadline

Figure updates to address inconsistency between Onshore Works Plan and Environmental Statement figures – Volume 7, Part 10





Document status						
Version	Purpose of document	Authored by	Reviewed by	Approved by	Review date	
F01	Examination – Procedural Deadline	RPS	Mona Offshore Wind Ltd.	Mona Offshore Wind Ltd.	June 2024	
Prepared	by:	Prepar	ed for:			
RPS		Mona	Mona Offshore Wind Ltd.			



Contents

	1.1		oction	
·	1.2	Respor	nseVolume 7, Annex 9.1: Baseline Noise Survey (APP-178)	
		1.2.2	Volume 7, Annex 9.1: Baseline Noise Survey (AFF-176)	
		1.2.4	Volume 7, Annex 9.3: Operation Noise Assessment (APP-180)	
			(
Figu	res			
Figure		Figure	1.1 of Volume 7, Annex 9.1: Baseline Noise Survey (APP-178)	2
Figure		-	1.2 of Volume 7, Annex 9.1: Baseline Noise Survey (APP-178)	
Figure		-	1.3 of Volume 7, Annex 9.1: Baseline Noise Survey (APP-178)	
Figure		-	1.1 of Volume 7, Annex 9.2: Construction noise and vibration technical report (APP-17	
Figure	1.5:	-	1.2 of Volume 7, Annex 9.2: Construction noise and vibration technical report (APP-17	,
Figure	1.6:	Figure	1.3 of Volume 7, Annex 9.2: Construction noise and vibration technical report (APP-17	79).7
Figure	1.7:	Figure	1.4 of Volume 7, Annex 9.2: Construction noise and vibration technical report (APP-17	79).8
			1.5 of Volume 7, Annex 9.2: Construction noise and vibration technical report (APP-17	
_		_	1.6 of Volume 7, Annex 9.2: Construction noise and vibration technical report (APP-17	,
•		•	1.7 of Volume 7, Annex 9.2: Construction noise and vibration technical report (APP-17	,
-		-	1.8 of Volume 7, Annex 9.2: Construction noise and vibration technical report (APP-17	,
•		•	1.9 of Volume 7, Annex 9.2: Construction noise and vibration technical report (APP-17	,
Figure	1.13:	-	1.10 of Volume 7, Annex 9.2: Construction noise and vibration technical report (APP-1	
Figure	1.14:	Figure	1.11 of Volume 7, Annex 9.2: Construction noise and vibration technical report (APP-1	179).
Figure	1.15:	Figure	1.12 of Volume 7, Annex 9.2: Construction noise and vibration technical report (APP-1	179).
Figure	1.16:	Figure	1.13 of Volume 7, Annex 9.2: Construction noise and vibration technical report (APP-1	179).
Figure	1.17:	_	1.14 of Volume 7, Annex 9.2: Construction noise and vibration technical report (APP-1	
Figure	1.18:	Figure	1.15 of Volume 7, Annex 9.2: Construction noise and vibration technical report (APP-1	4 0
			1.16 of Volume 7, Annex 9.2: Construction noise and vibration technical report (APP-1	. 20
			1.17 of Volume 7, Annex 9.2: Construction noise and vibration technical report (APP-1	. 21
_			1.18 of Volume 7, Annex 9.2: Construction noise and vibration technical report (APP-1	. 22
Ü			1.19 of Volume 7, Annex 9.2: Construction noise and vibration technical report (APP-1	. 23
			1.20 of Volume 7, Annex 9.2: Construction noise and vibration technical report (APP-1	. 24
			1.21 of Volume 7, Annex 9.2: Construction noise and vibration technical report (APP-1	. 25
			1.22 of Volume 7, Annex 9.2: Construction noise and vibration technical report (APP-1	. 26
			1.23 of Volume 7, Annex 9.2: Construction noise and vibration technical report (APP-1	. 27
Figure		•	1.24 of Volume 7, Annex 9.2: Construction noise and vibration technical report (APP-1	,



Figure 1	.28:	•					vibration techni	•	,
Figure 1	.29:	Figure 1.26	of Volume 7,	Annex 9.2:	Construction	noise and	vibration techni	cal report	(APP-179).
Figure 1	.30:	Figure 1.27	of Volume 7,	Annex 9.2:	Construction	noise and	vibration techni	cal report	(APP-179).
Figure 1	.31:	Figure 1.28	of Volume 7,	Annex 9.2:	Construction	noise and	vibration techni	cal report	(APP-179).
Figure 1	.32:	Figure 1.29	of Volume 7,	Annex 9.2:	Construction	noise and	vibration techni	cal report	(APP-179).
Figure 1	.33:	Figure 1.30	of Volume 7,	Annex 9.2:	Construction	noise and	vibration techni	cal report	(APP-179).
Figure 1	.34:	Figure 1.31	of Volume 7,	Annex 9.2:	Construction	noise and	vibration techni	cal report	(APP-179).
Figure 1	.35:						vibration techni		
Figure 1	.36:	Figure 1.33	of Volume 7,	Annex 9.2:	Construction	noise and	vibration techni	cal report	(APP-179).
Figure 1	.37:				Construction	noise and	vibration techni	cal report	(APP-179).
Figure 1	.38:	Figure 1.1 c	of Volume 7, A	Annex 9.3: C			ment (APP-180)		
Figure 1	.39:	Figure 1.5 c	of Volume 7, A	Annex 9.3: C	peration Noi	se Assessr	ment (APP-180))	40



Glossary

Term	Meaning			
Applicant	Mona Offshore Wind Limited.			
Development Consent Order (DCO)	An order made under the Planning Act 2008 granting development consent for one or more Nationally Significant Infrastructure Project (NSIP).			
Mona Offshore Wind Project	The Mona Offshore Wind Project is comprised of both the generation assets, offshore and onshore transmission assets, and associated activities.			
The Planning Inspectorate	he agency responsible for operating the planning process for Nationally ignificant Infrastructure Projects.			



Figure updates to address inconsistency between Onshore Works Plan and Environmental Statement figures – Volume 7, Part 10

1.1 Introduction

1.1.1.1 This document has been prepared in response to Section 51 advice from the Examining Authority in relation to the figures included in the Mona Offshore Wind Project DCO application. The point from the Section 51 advice is as follows:

Para 12.1 of the Application Letter (Doc A1) states that the proposed operational access to the existing National Grid Substation from the proposed Mona Substation access from Glascoed Road has been assessed in the Environmental Impact Assessment (EIA) but part of it is not currently shown on all the EIA figures.

The Inspectorate advises the Applicant to undertake a thorough audit of the ES figures to ensure that they are consistent with the Onshore Work Plan (Doc B3). Amended ES figures should be provided, together with a list of the figures subject to amendment.

1.2 Response

1.2.1.1 The Applicant has updated the figures of the Environmental Statement and other relevant application document figures as appropriate to show the proposed operational access to the existing National Grid Substation from the proposed Mona Substation access road. The figures that have been updated are provided below.



1.2.2 Volume 7, Annex 9.1: Baseline Noise Survey (APP-178)

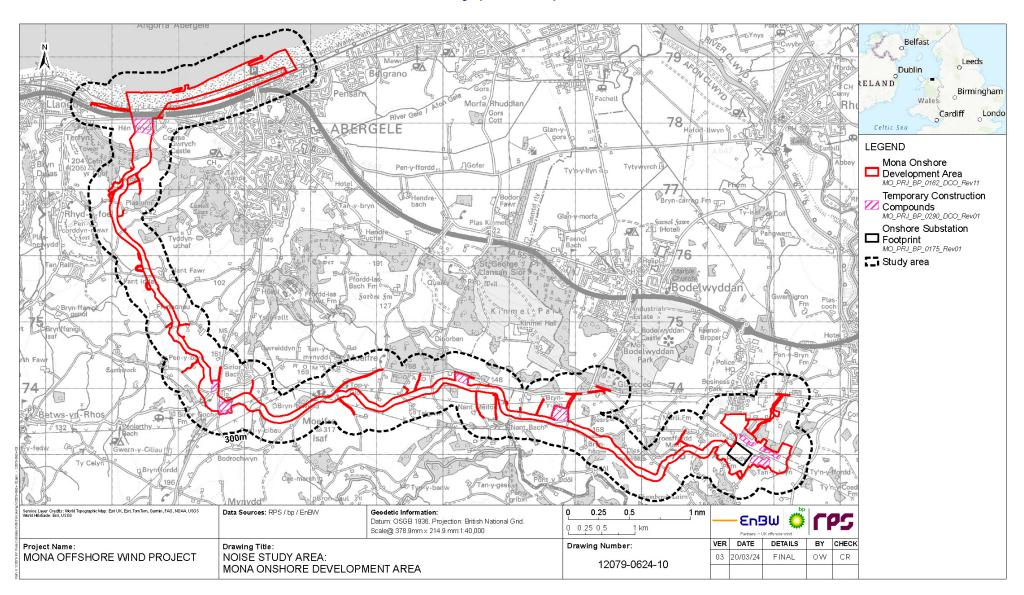


Figure 1.1: Figure 1.1 of Volume 7, Annex 9.1: Baseline Noise Survey (APP-178).



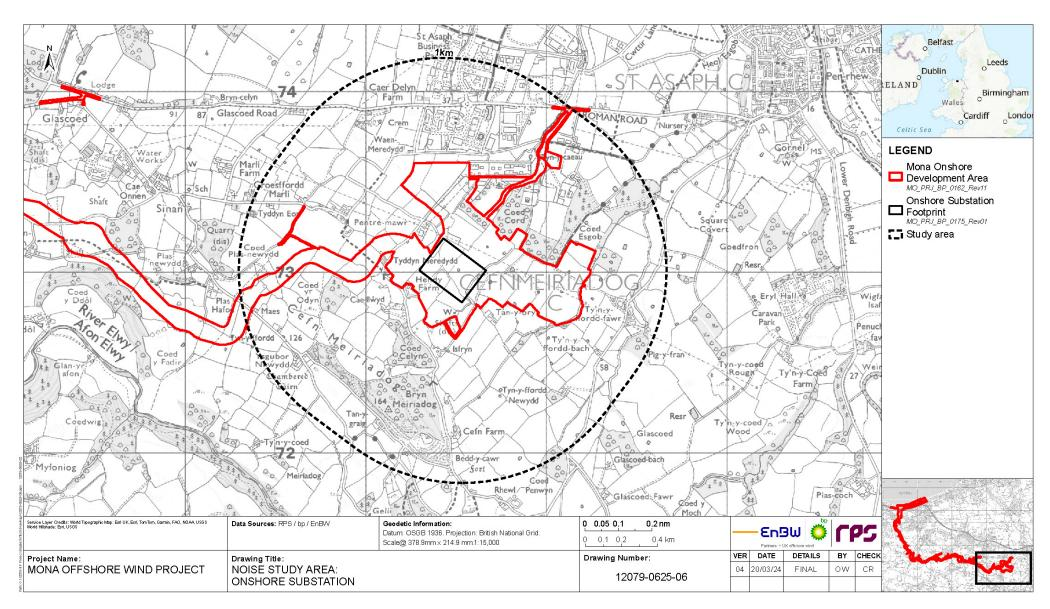


Figure 1.2: Figure 1.2 of Volume 7, Annex 9.1: Baseline Noise Survey (APP-178).



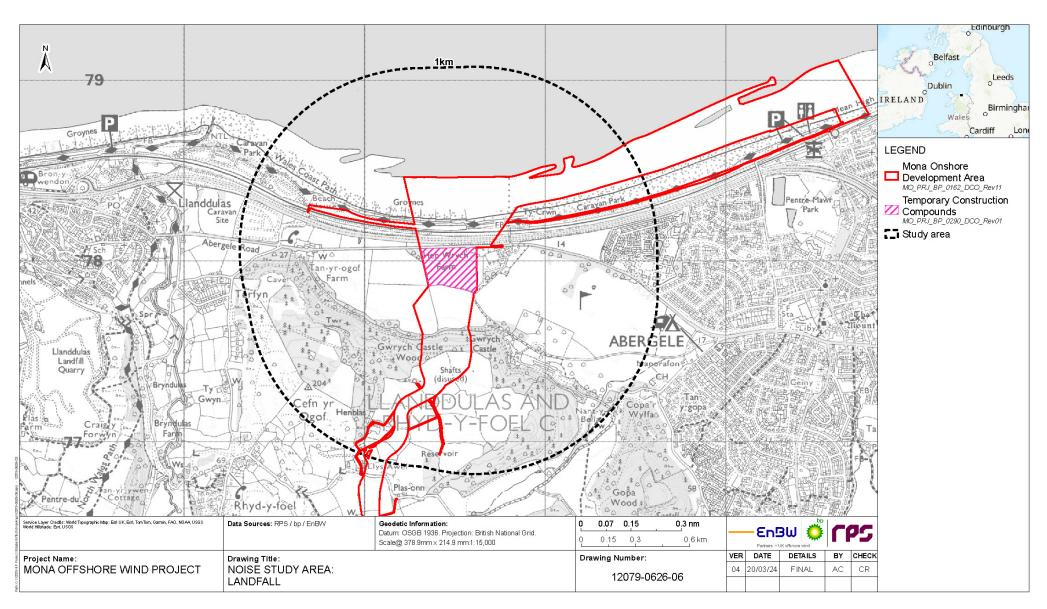


Figure 1.3: Figure 1.3 of Volume 7, Annex 9.1: Baseline Noise Survey (APP-178).

Document Reference: S_PD_7.13



1.2.3 Volume 7, Annex 9.2: Construction noise and vibration technical report (APP-179)

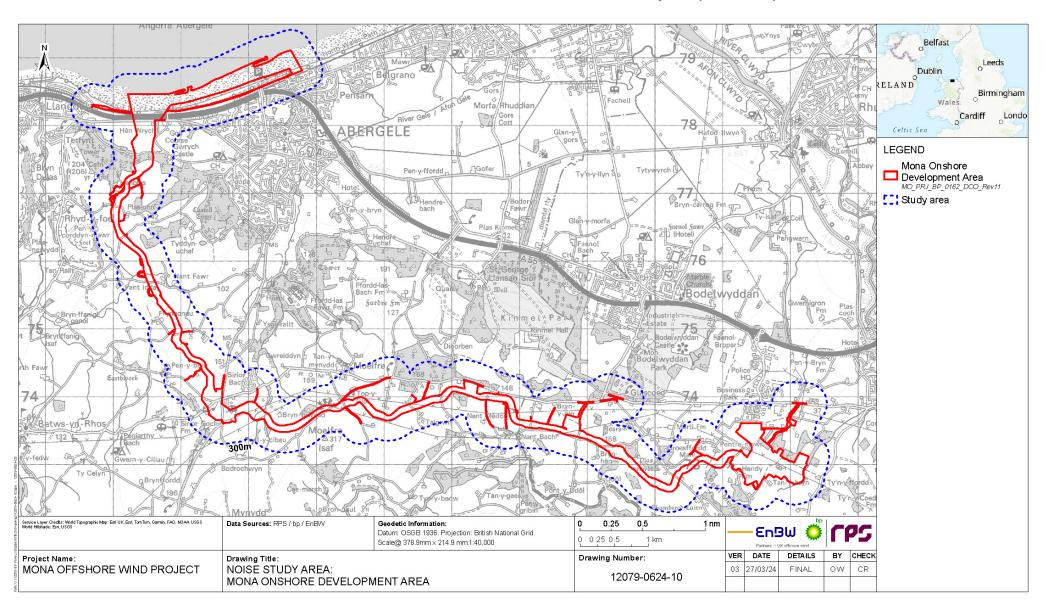


Figure 1.4: Figure 1.1 of Volume 7, Annex 9.2: Construction noise and vibration technical report (APP-179).

Document Reference: S_PD_7.13



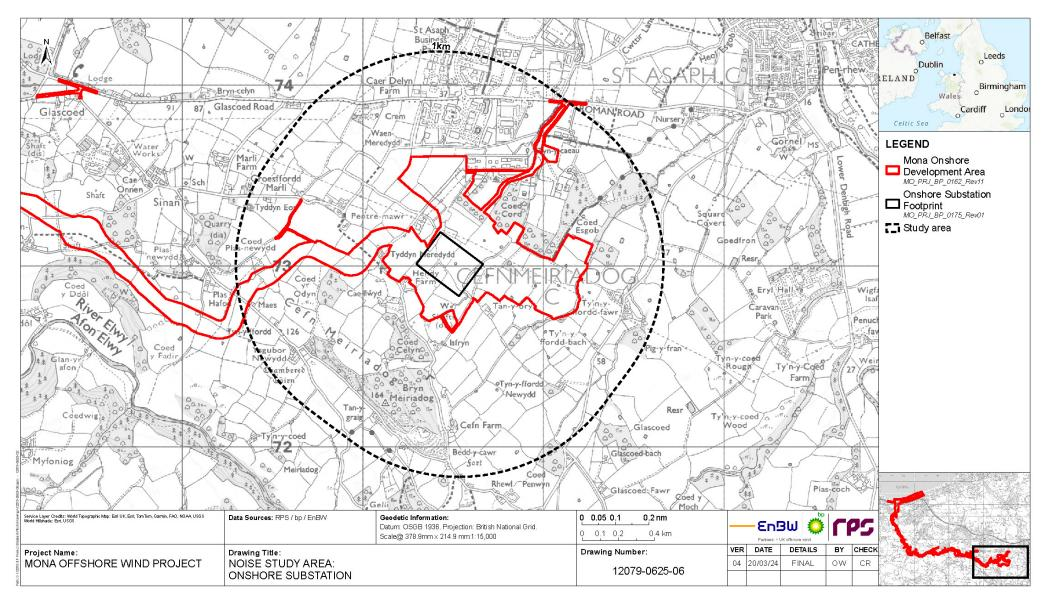


Figure 1.5: Figure 1.2 of Volume 7, Annex 9.2: Construction noise and vibration technical report (APP-179).



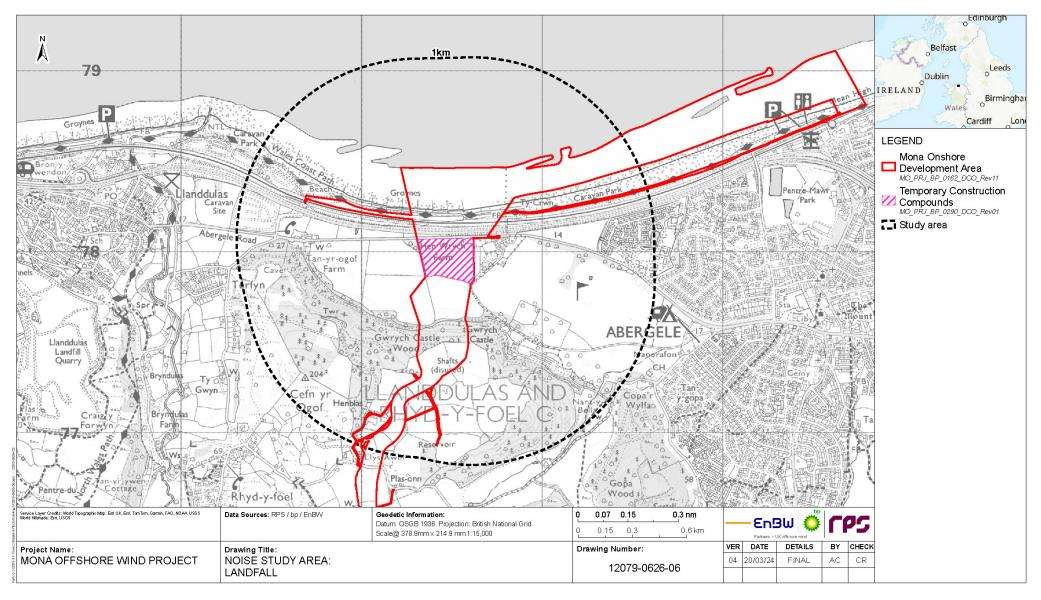


Figure 1.6: Figure 1.3 of Volume 7, Annex 9.2: Construction noise and vibration technical report (APP-179).

Document Reference: S_PD_7.13



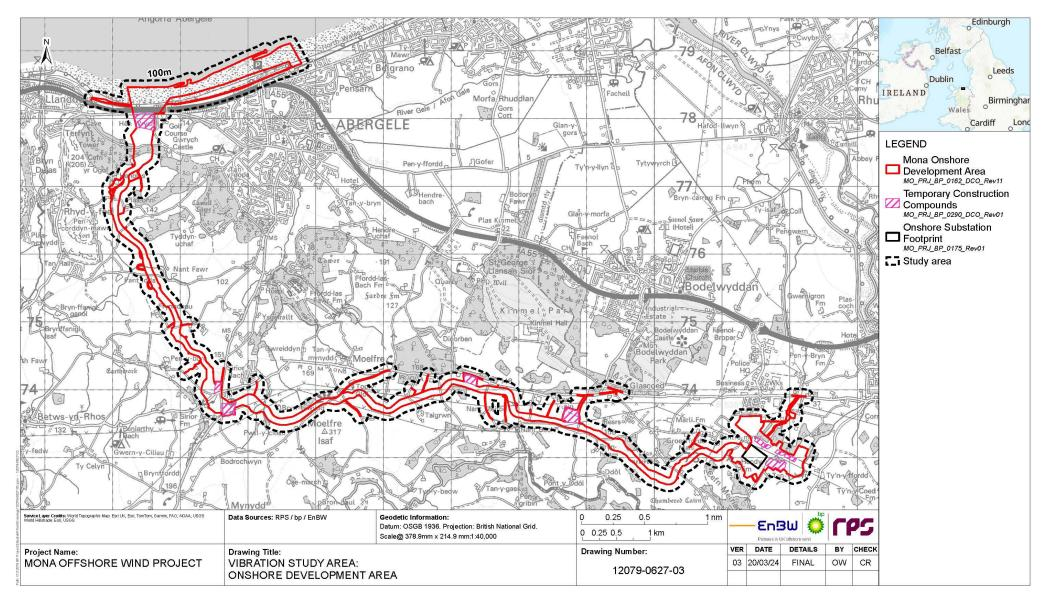


Figure 1.7: Figure 1.4 of Volume 7, Annex 9.2: Construction noise and vibration technical report (APP-179).



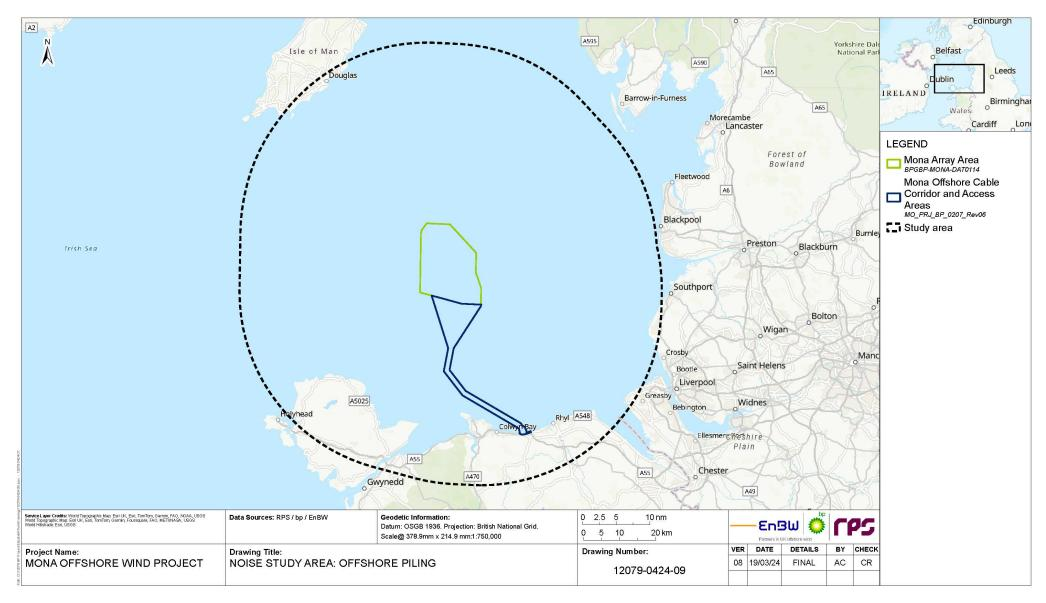


Figure 1.8: Figure 1.5 of Volume 7, Annex 9.2: Construction noise and vibration technical report (APP-179).



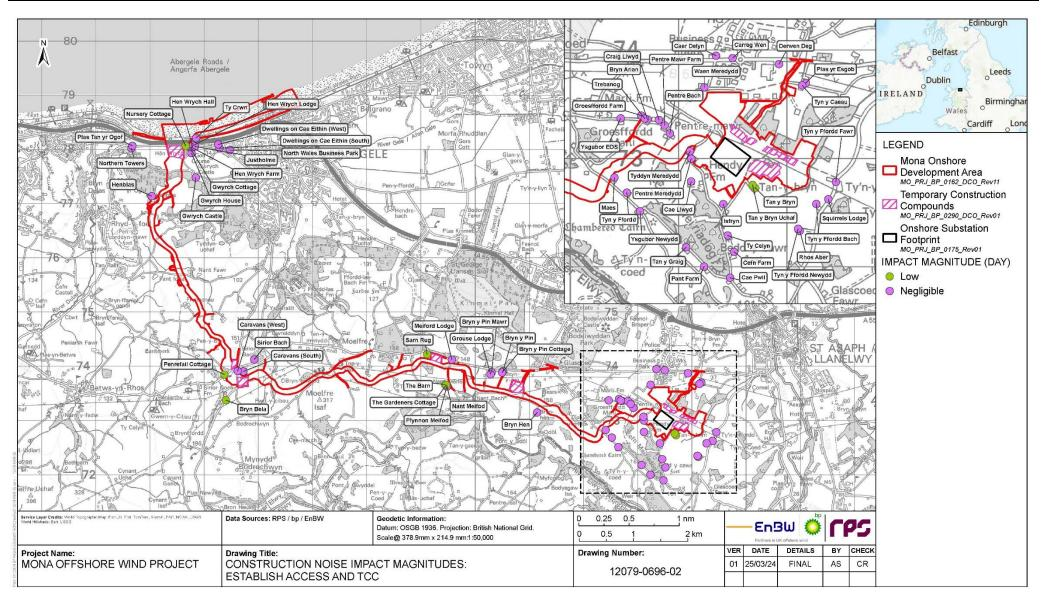


Figure 1.9: Figure 1.6 of Volume 7, Annex 9.2: Construction noise and vibration technical report (APP-179).



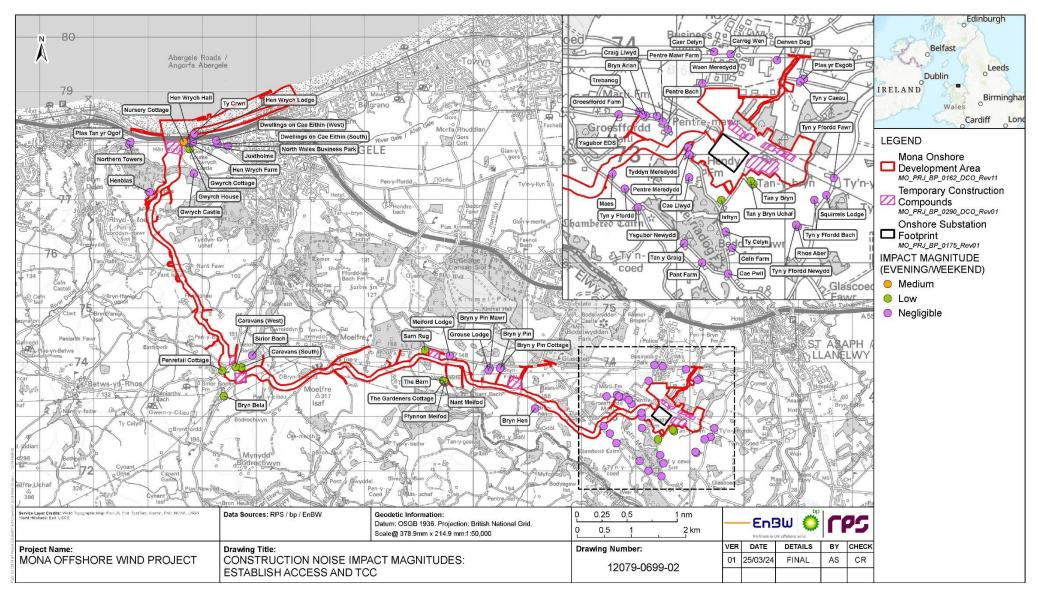


Figure 1.10: Figure 1.7 of Volume 7, Annex 9.2: Construction noise and vibration technical report (APP-179).



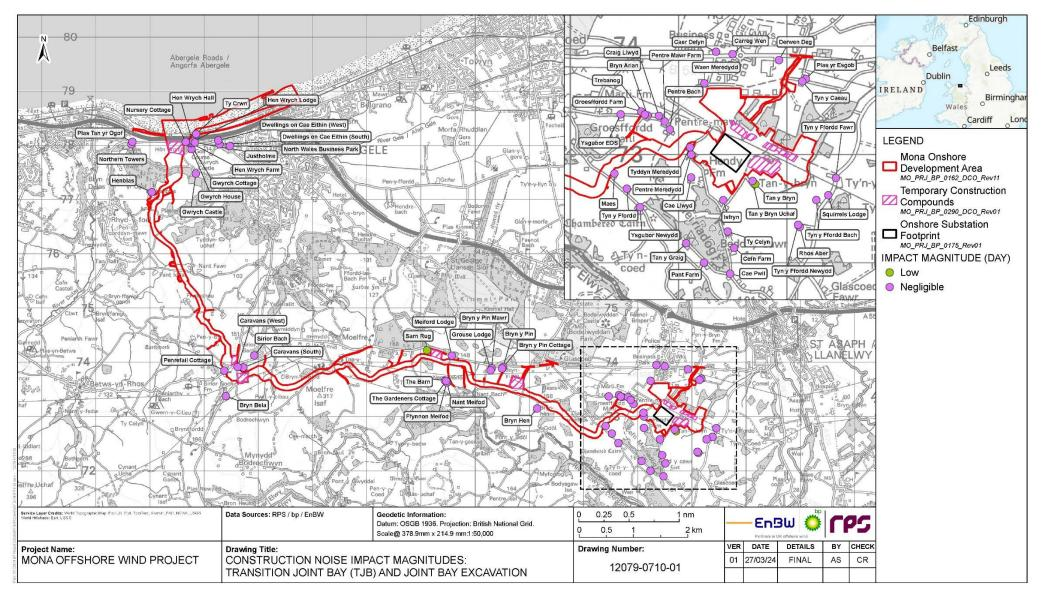


Figure 1.11: Figure 1.8 of Volume 7, Annex 9.2: Construction noise and vibration technical report (APP-179).



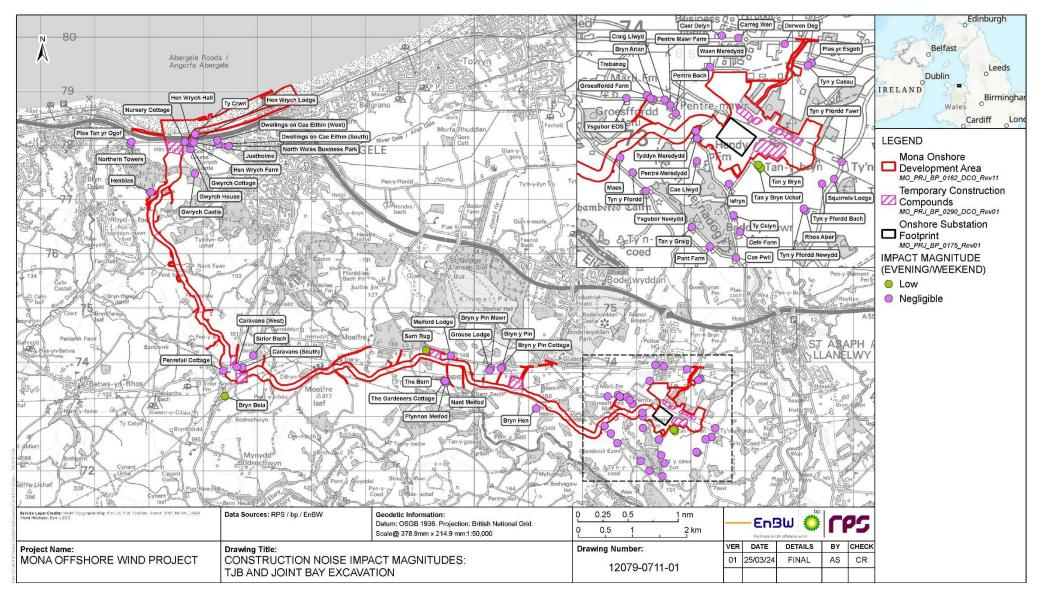


Figure 1.12: Figure 1.9 of Volume 7, Annex 9.2: Construction noise and vibration technical report (APP-179).



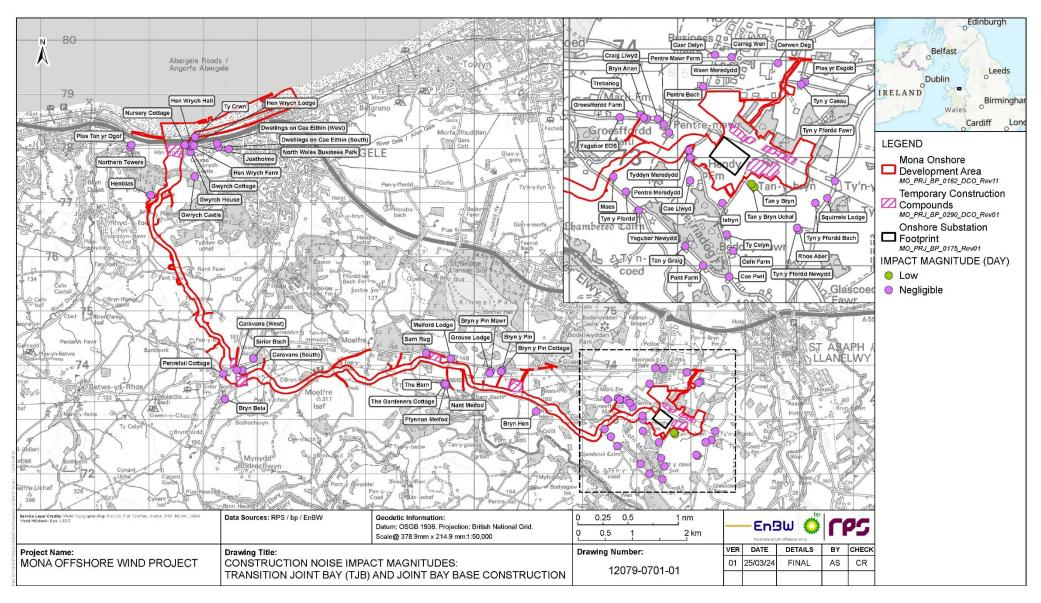


Figure 1.13: Figure 1.10 of Volume 7, Annex 9.2: Construction noise and vibration technical report (APP-179).



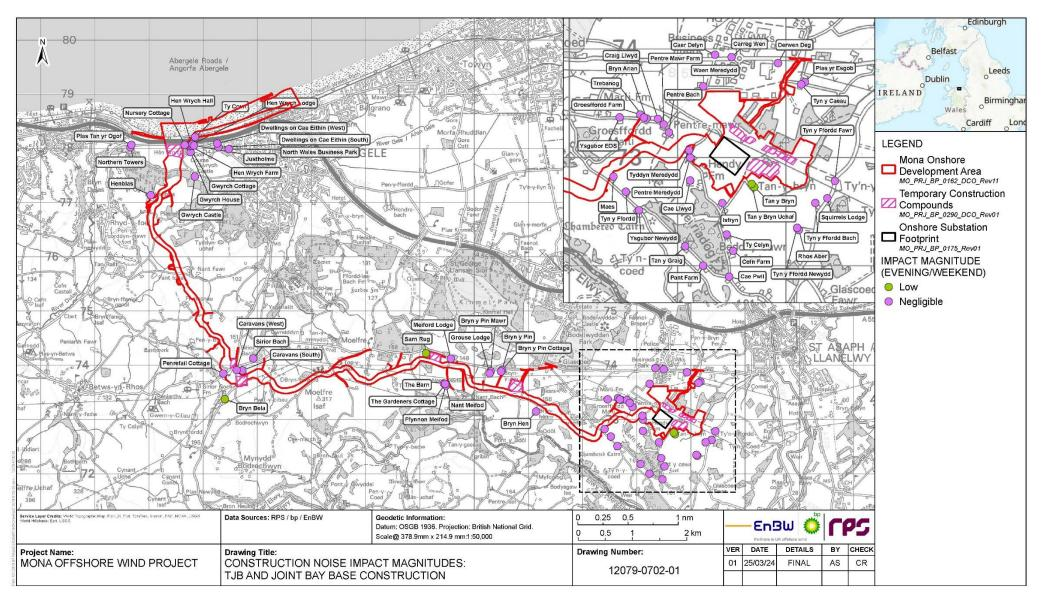


Figure 1.14: Figure 1.11 of Volume 7, Annex 9.2: Construction noise and vibration technical report (APP-179).



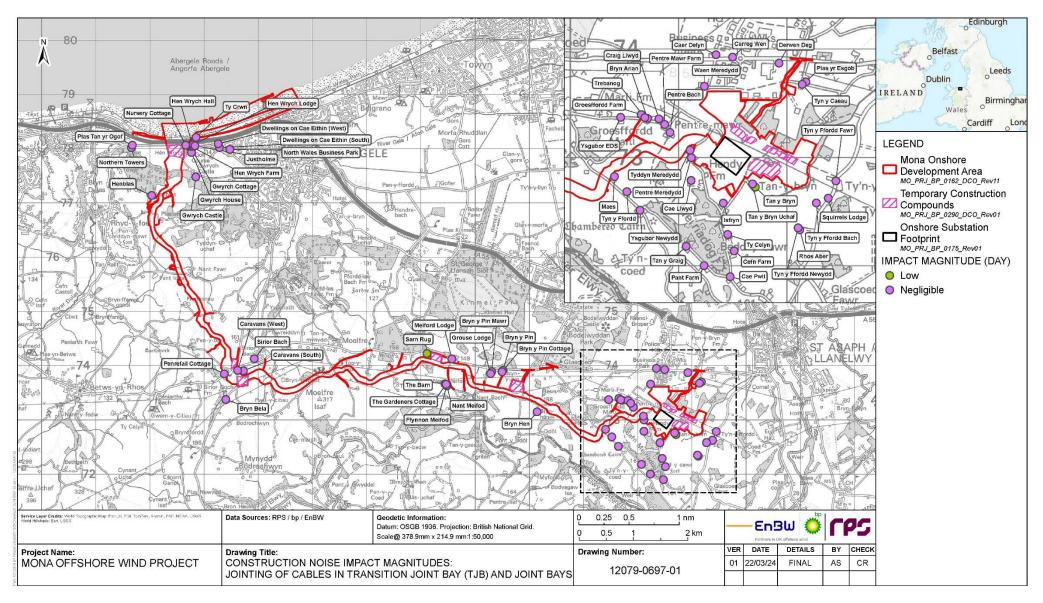


Figure 1.15: Figure 1.12 of Volume 7, Annex 9.2: Construction noise and vibration technical report (APP-179).



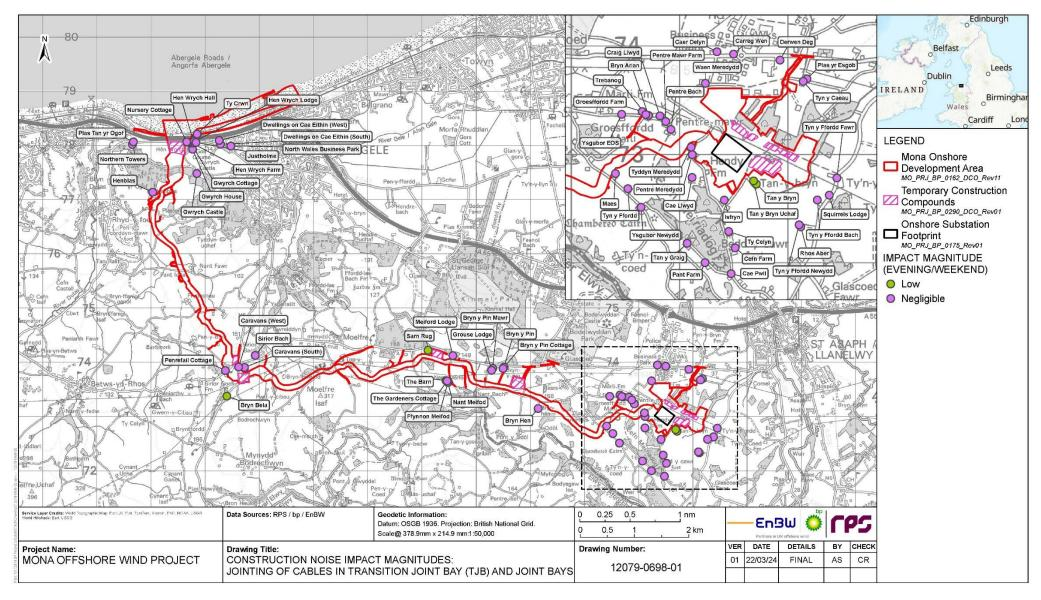


Figure 1.16: Figure 1.13 of Volume 7, Annex 9.2: Construction noise and vibration technical report (APP-179).



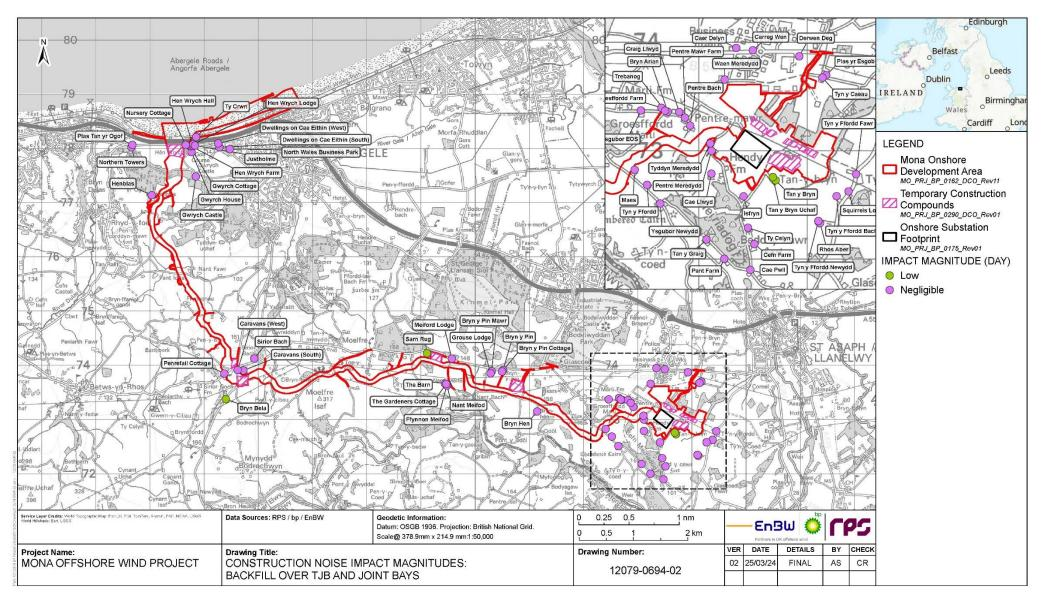


Figure 1.17: Figure 1.14 of Volume 7, Annex 9.2: Construction noise and vibration technical report (APP-179).



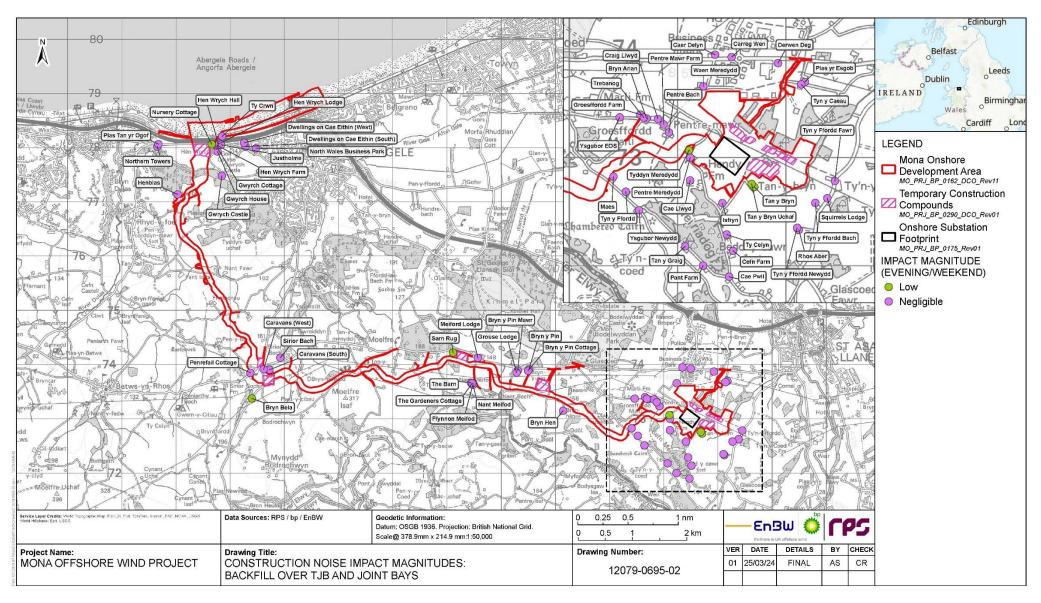


Figure 1.18: Figure 1.15 of Volume 7, Annex 9.2: Construction noise and vibration technical report (APP-179).



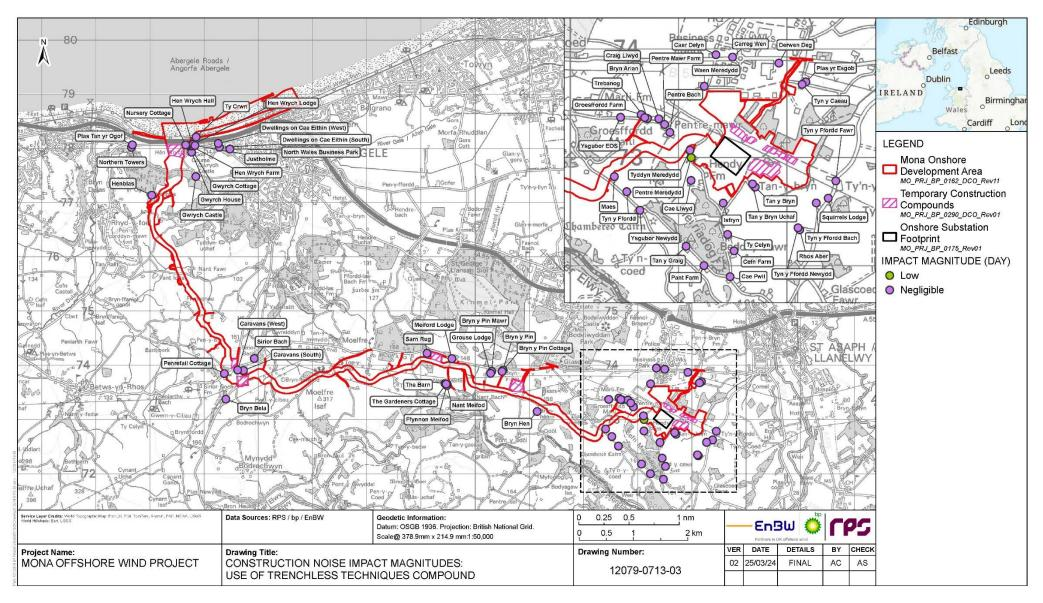


Figure 1.19: Figure 1.16 of Volume 7, Annex 9.2: Construction noise and vibration technical report (APP-179).



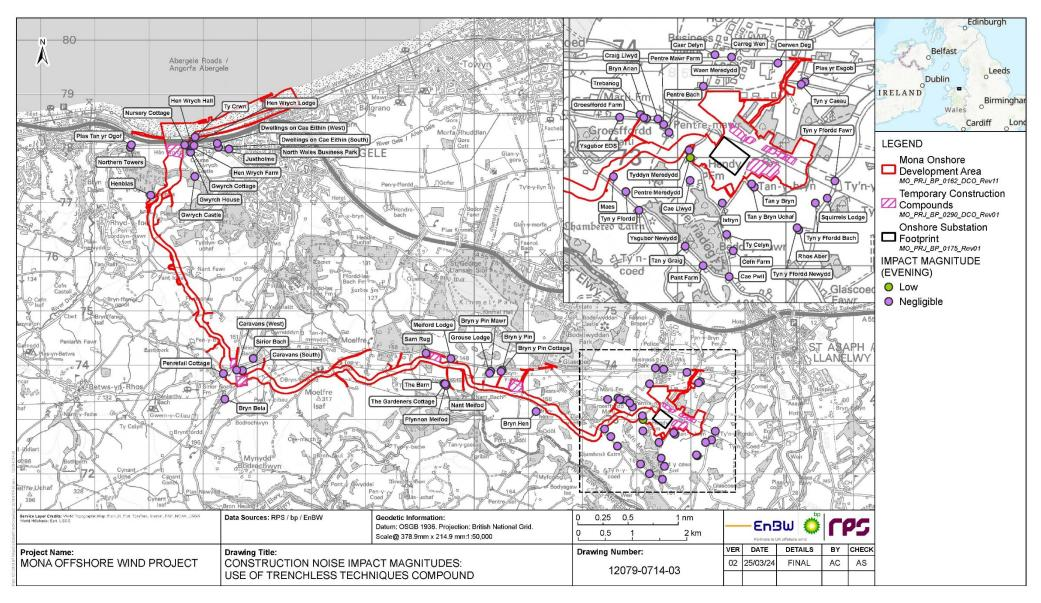


Figure 1.20: Figure 1.17 of Volume 7, Annex 9.2: Construction noise and vibration technical report (APP-179).



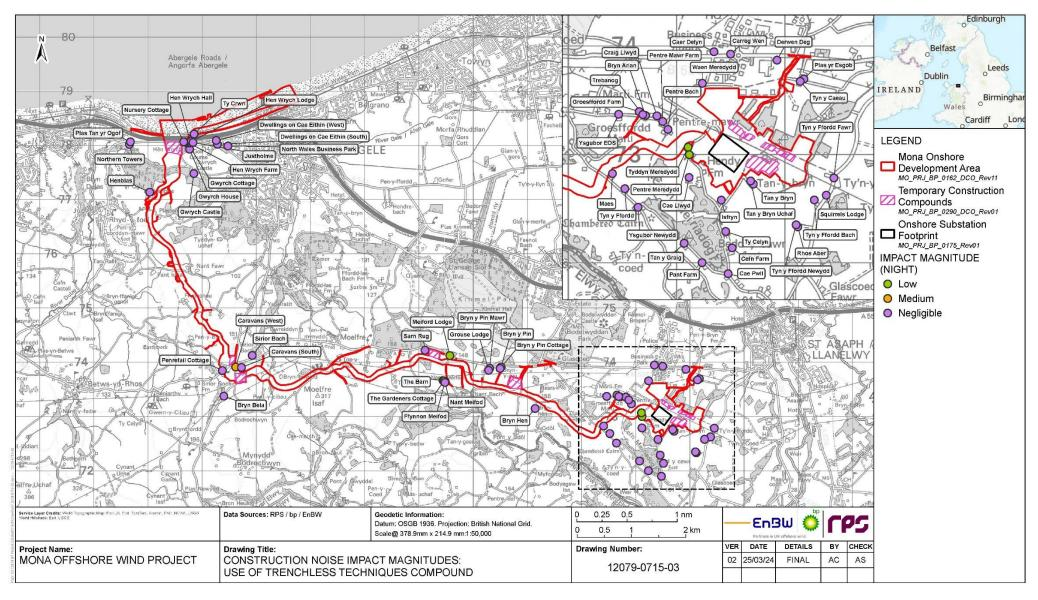


Figure 1.21: Figure 1.18 of Volume 7, Annex 9.2: Construction noise and vibration technical report (APP-179).



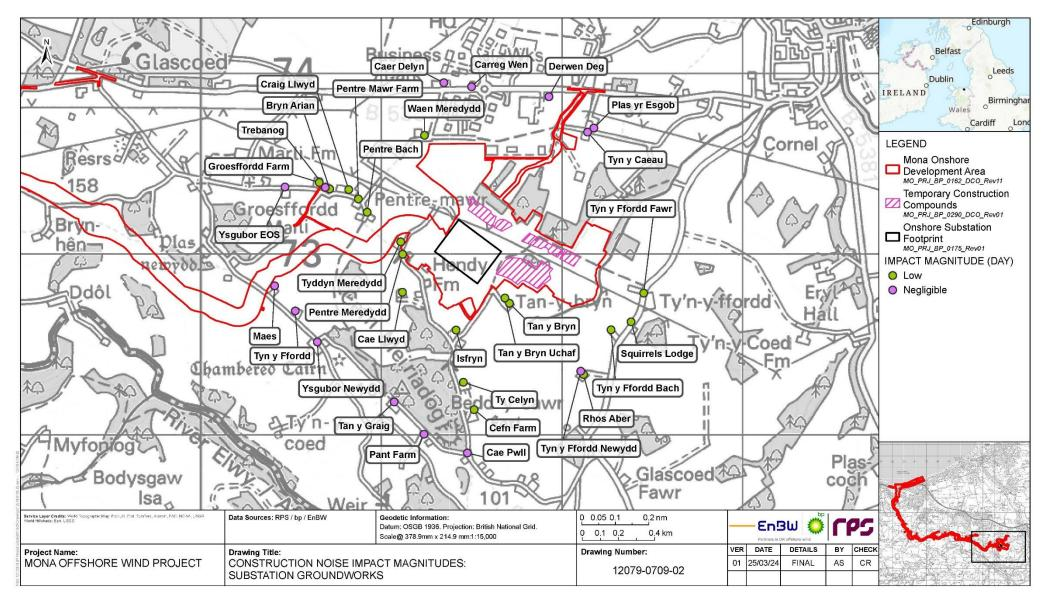


Figure 1.22: Figure 1.19 of Volume 7, Annex 9.2: Construction noise and vibration technical report (APP-179).



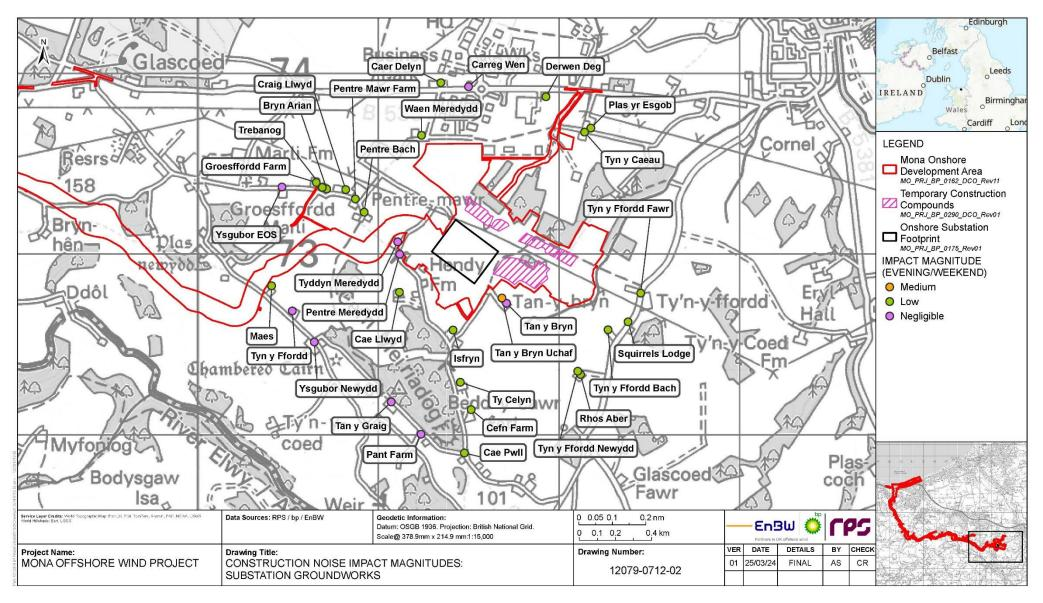


Figure 1.23: Figure 1.20 of Volume 7, Annex 9.2: Construction noise and vibration technical report (APP-179).



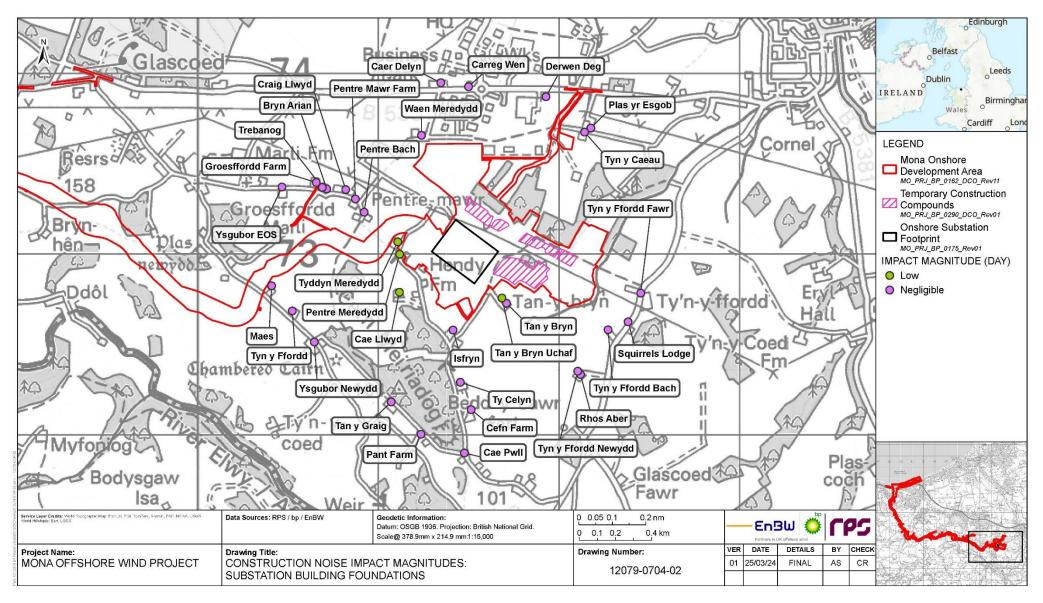


Figure 1.24: Figure 1.21 of Volume 7, Annex 9.2: Construction noise and vibration technical report (APP-179).



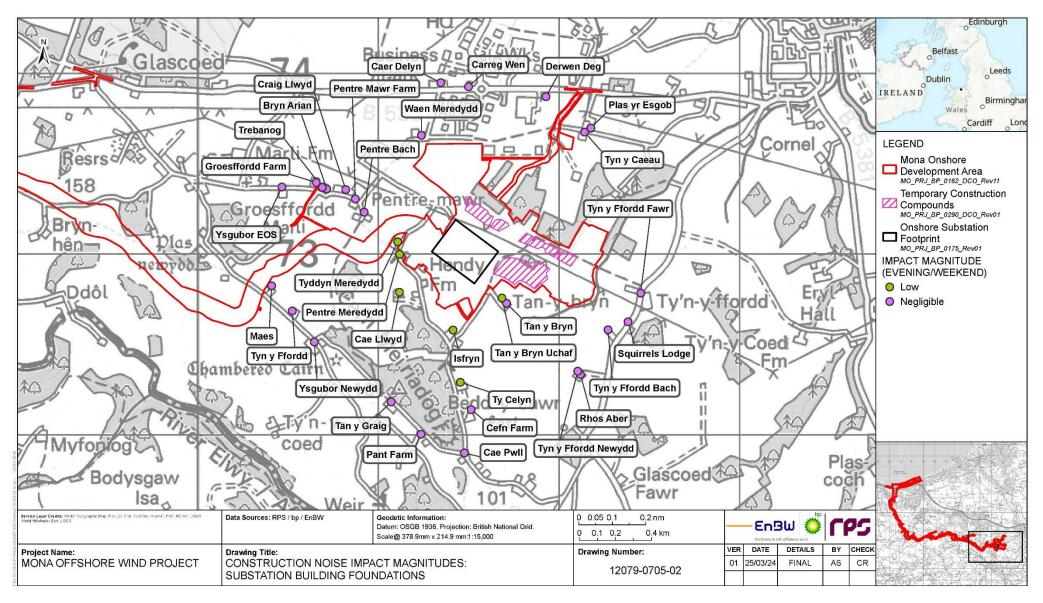


Figure 1.25: Figure 1.22 of Volume 7, Annex 9.2: Construction noise and vibration technical report (APP-179).



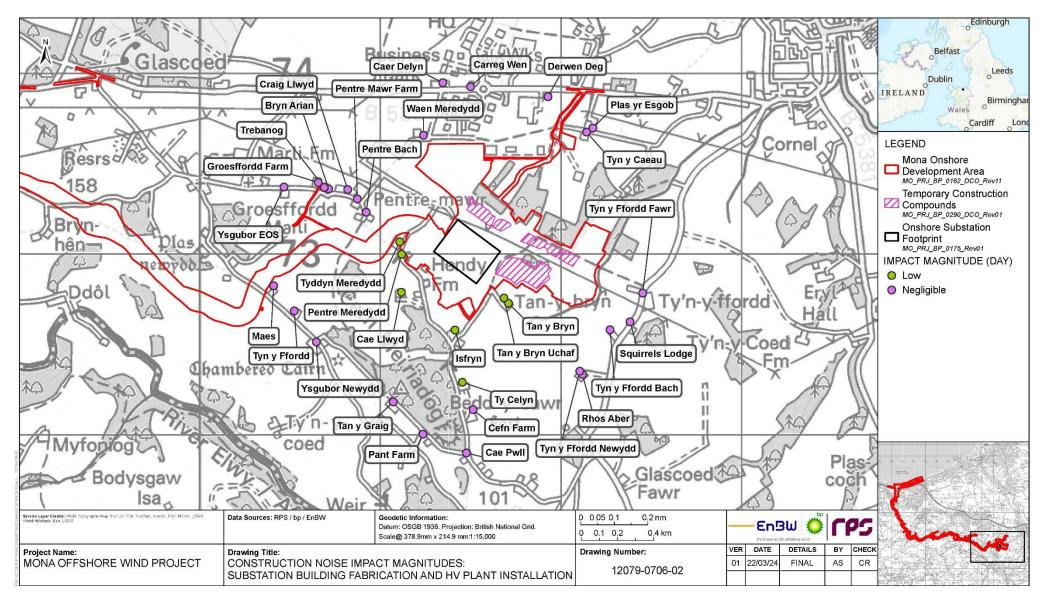


Figure 1.26: Figure 1.23 of Volume 7, Annex 9.2: Construction noise and vibration technical report (APP-179).



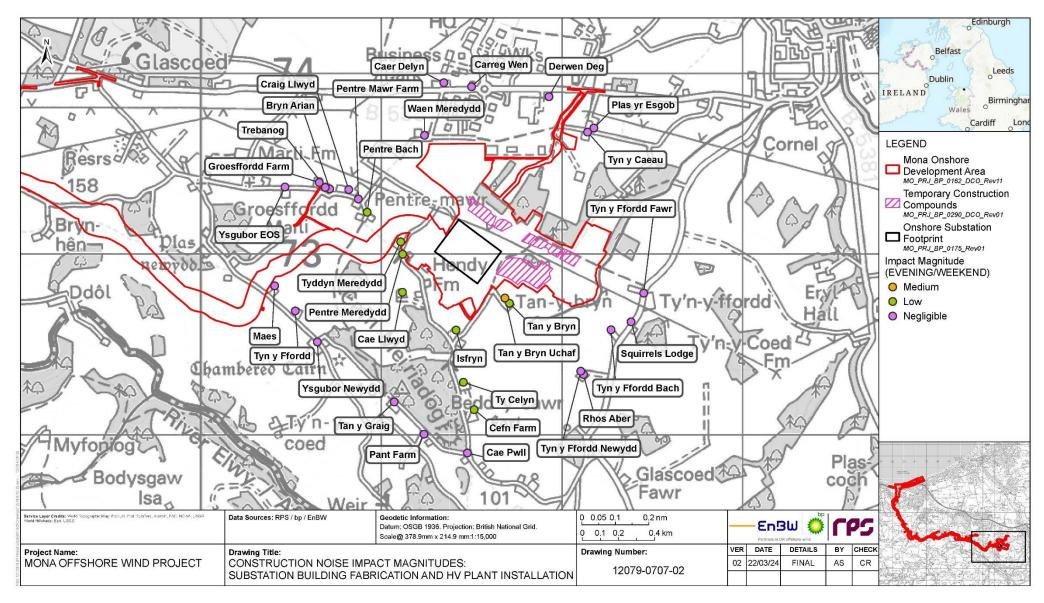


Figure 1.27: Figure 1.24 of Volume 7, Annex 9.2: Construction noise and vibration technical report (APP-179).



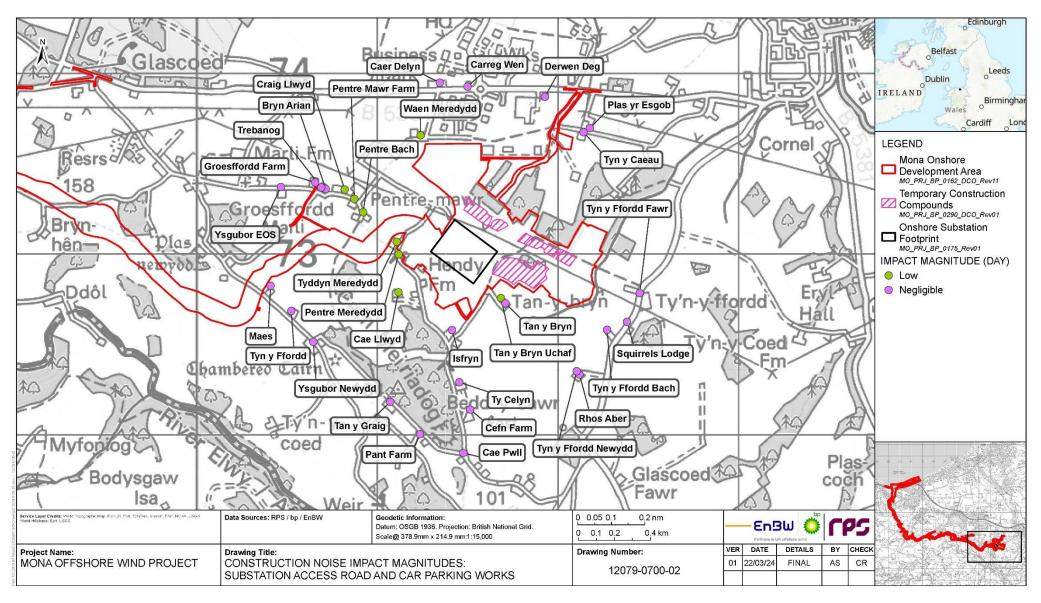


Figure 1.28: Figure 1.25 of Volume 7, Annex 9.2: Construction noise and vibration technical report (APP-179).



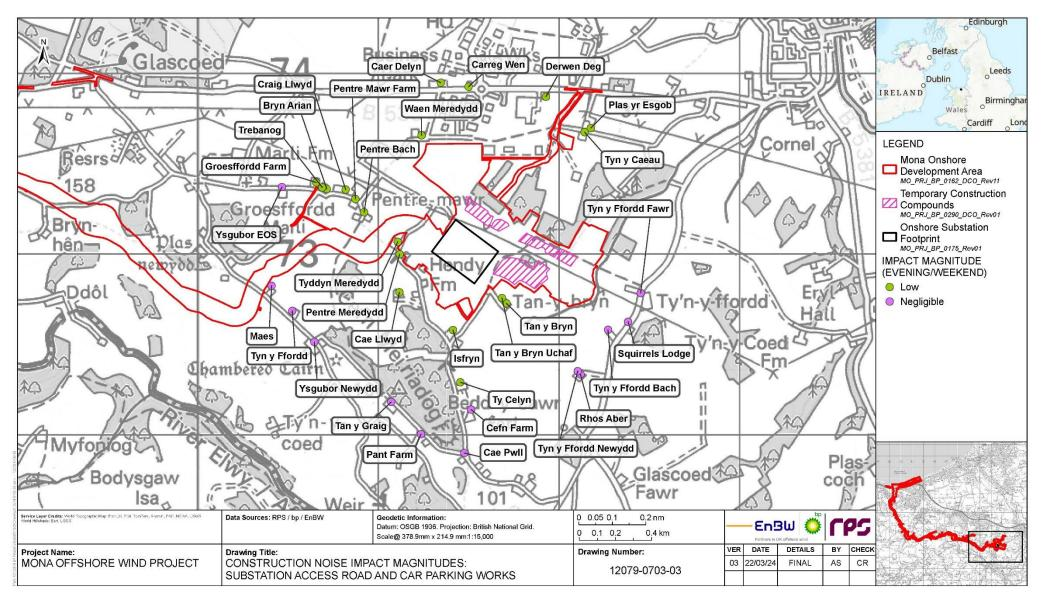


Figure 1.29: Figure 1.26 of Volume 7, Annex 9.2: Construction noise and vibration technical report (APP-179).



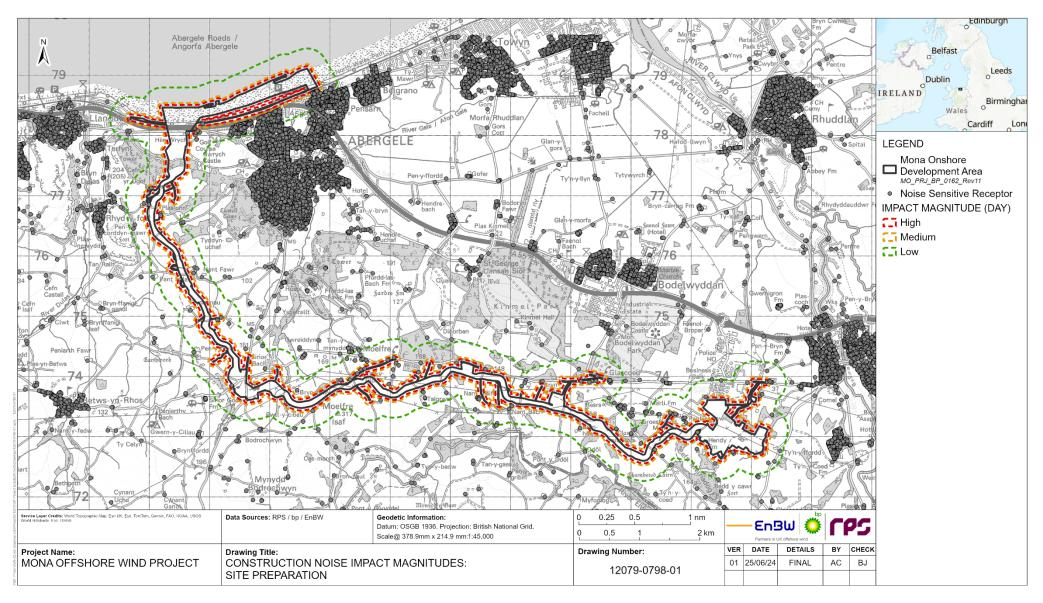


Figure 1.30: Figure 1.27 of Volume 7, Annex 9.2: Construction noise and vibration technical report (APP-179).



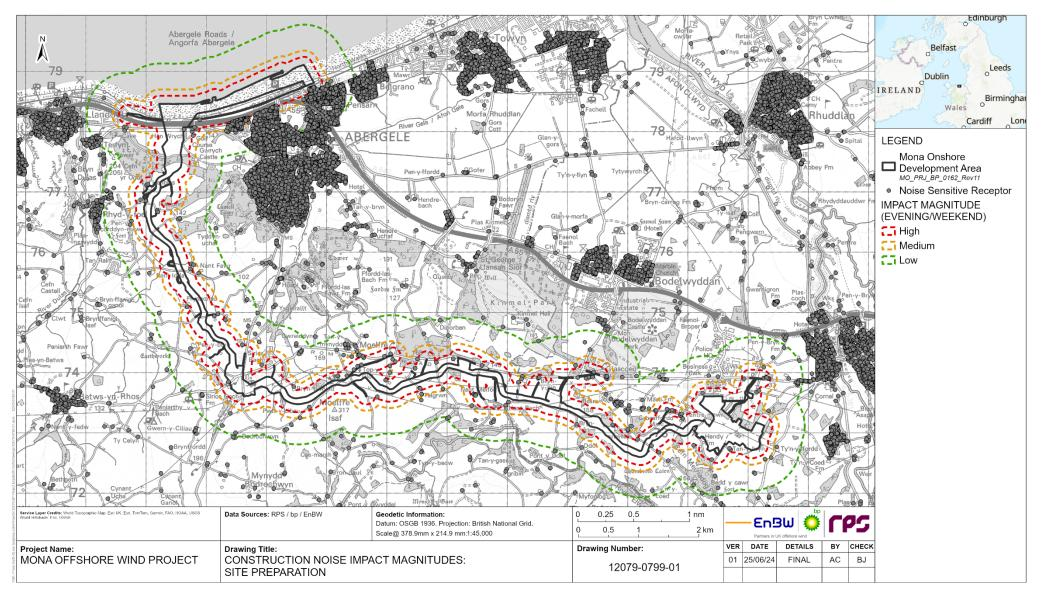


Figure 1.31: Figure 1.28 of Volume 7, Annex 9.2: Construction noise and vibration technical report (APP-179).



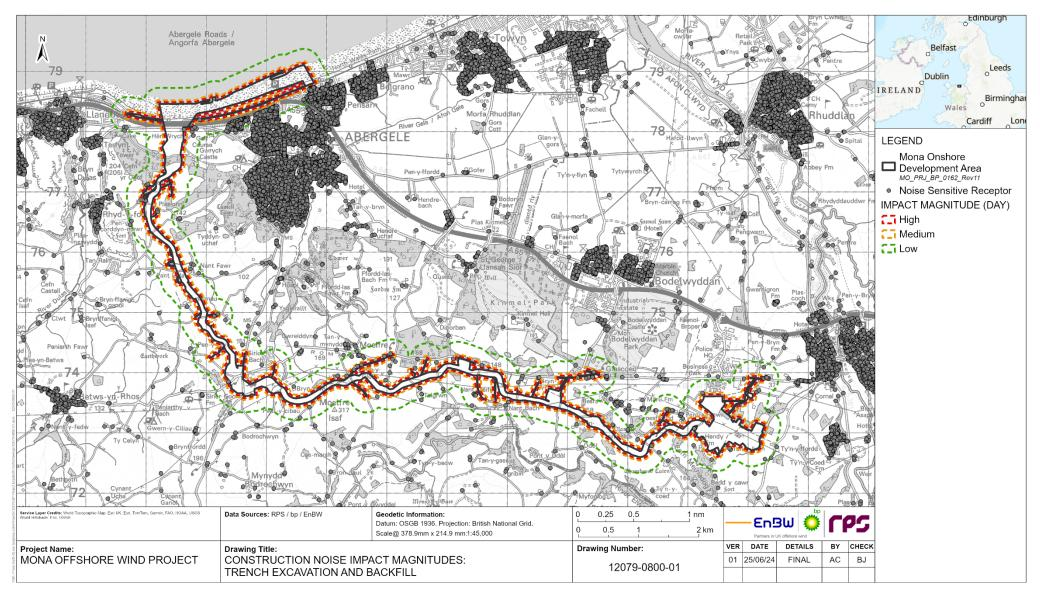


Figure 1.32: Figure 1.29 of Volume 7, Annex 9.2: Construction noise and vibration technical report (APP-179).



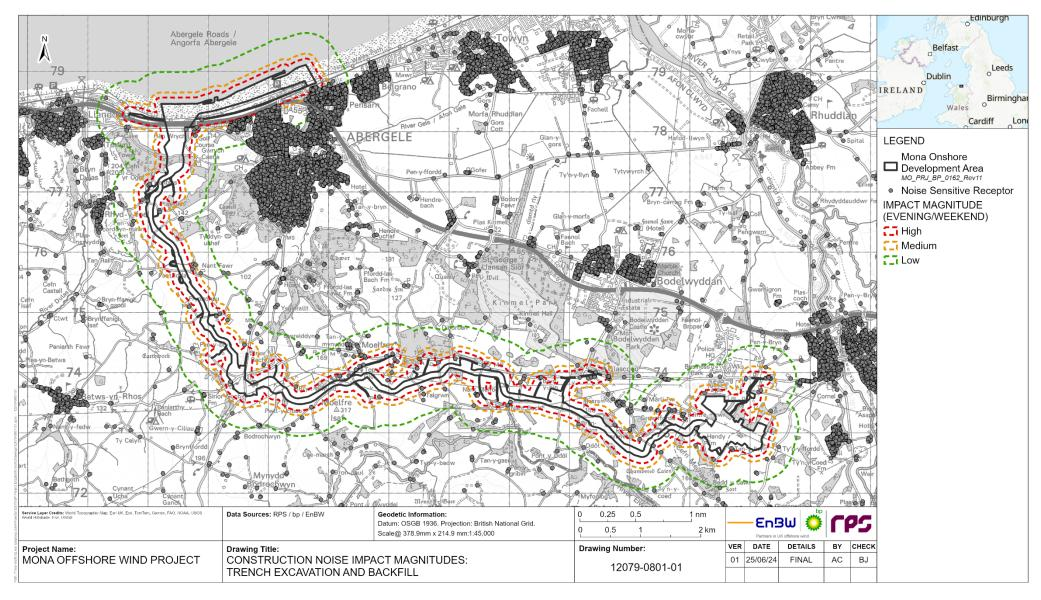


Figure 1.33: Figure 1.30 of Volume 7, Annex 9.2: Construction noise and vibration technical report (APP-179).



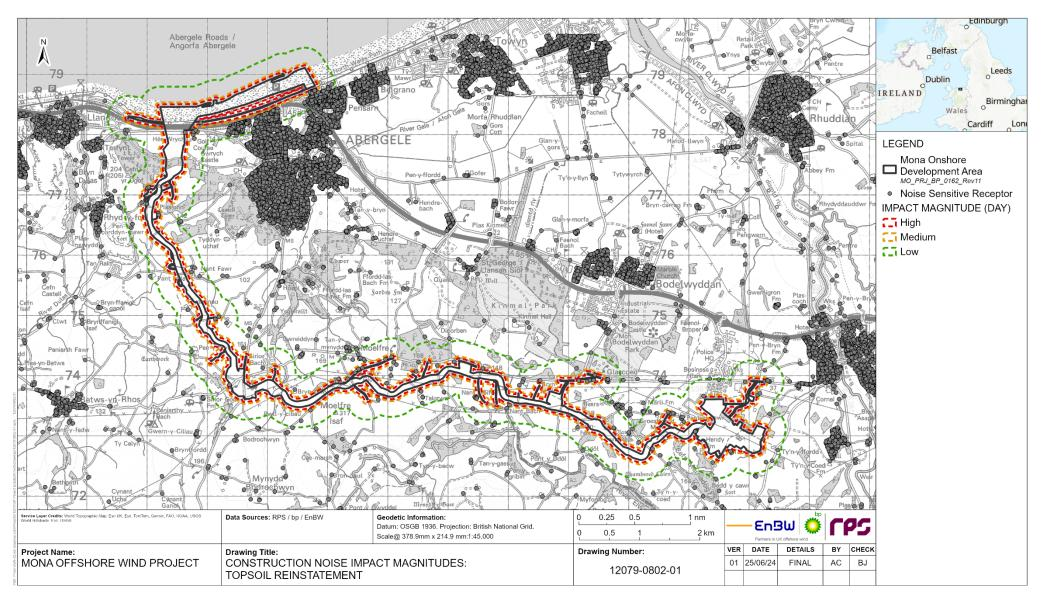


Figure 1.34: Figure 1.31 of Volume 7, Annex 9.2: Construction noise and vibration technical report (APP-179).



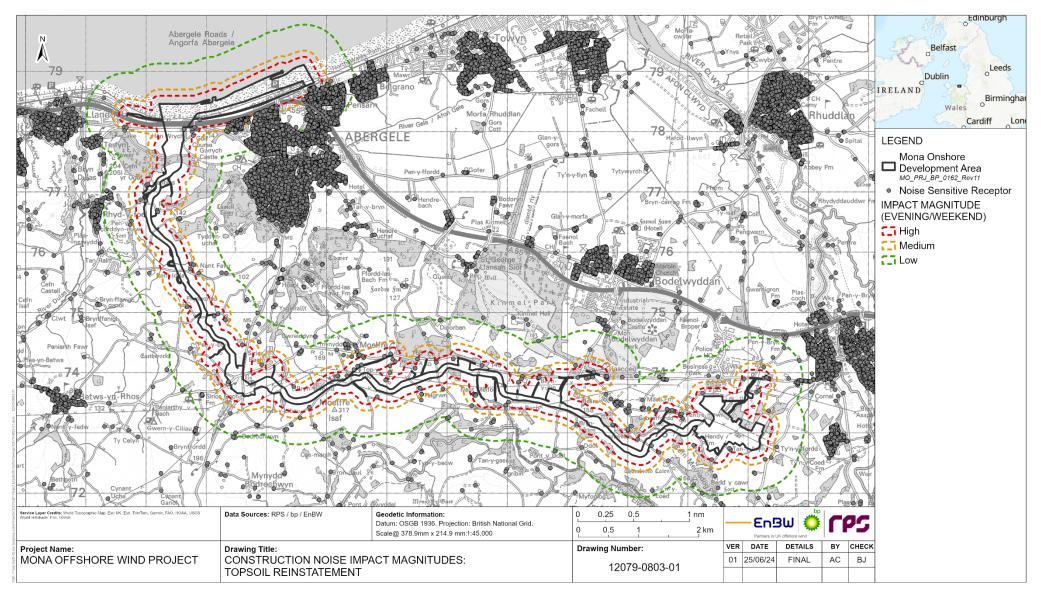


Figure 1.35: Figure 1.32 of Volume 7, Annex 9.2: Construction noise and vibration technical report (APP-179).

Document Reference: S_PD_7.13



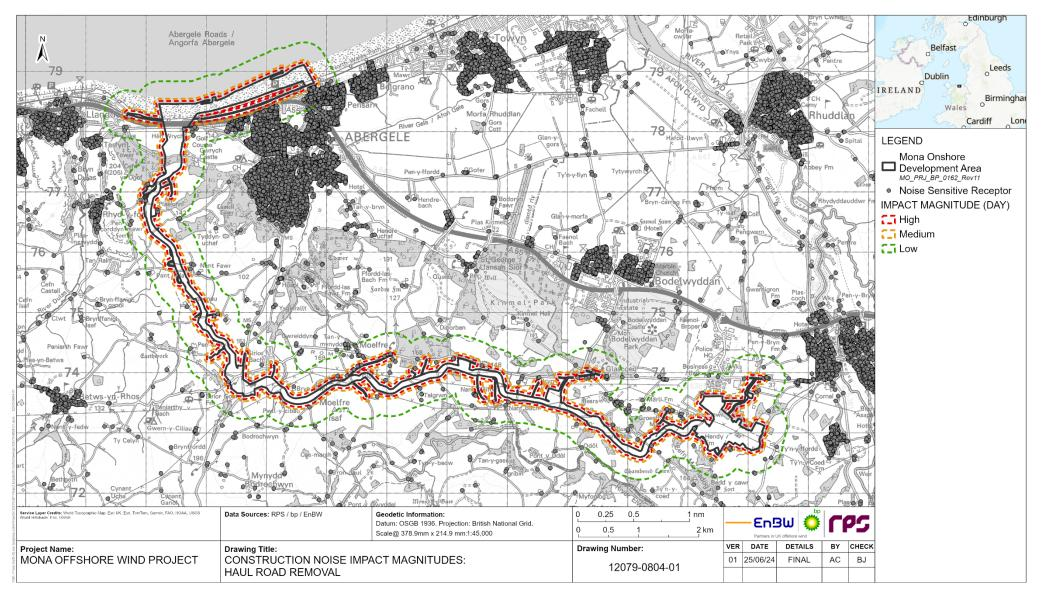


Figure 1.36: Figure 1.33 of Volume 7, Annex 9.2: Construction noise and vibration technical report (APP-179).

— EnBW

а

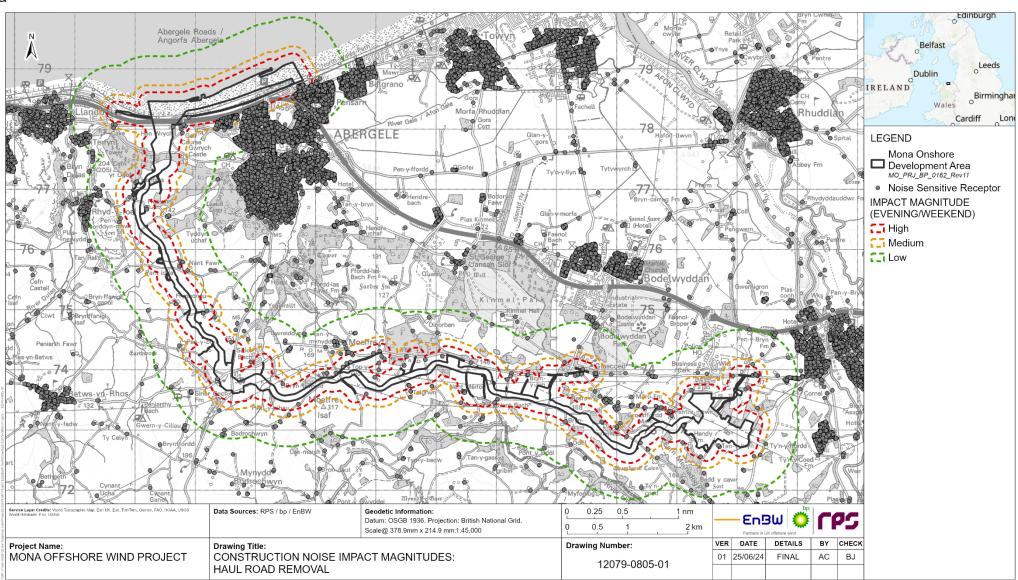


Figure 1.37: Figure 1.34 of Volume 7, Annex 9.2: Construction noise and vibration technical report (APP-179).



1.2.4 Volume 7, Annex 9.3: Operation Noise Assessment (APP-180)

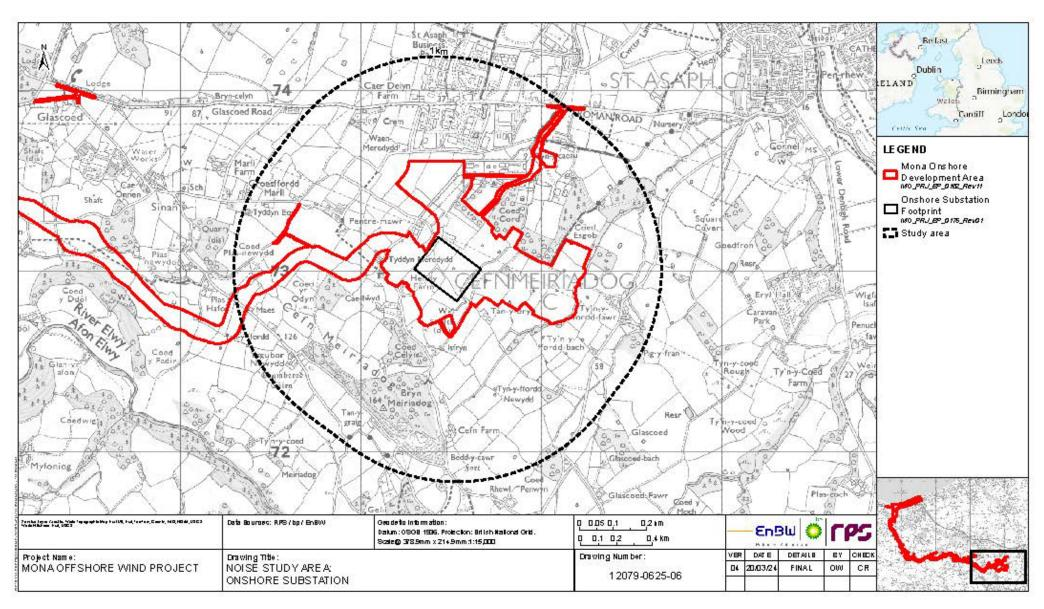


Figure 1.38: Figure 1.1 of Volume 7, Annex 9.3: Operation Noise Assessment (APP-180).



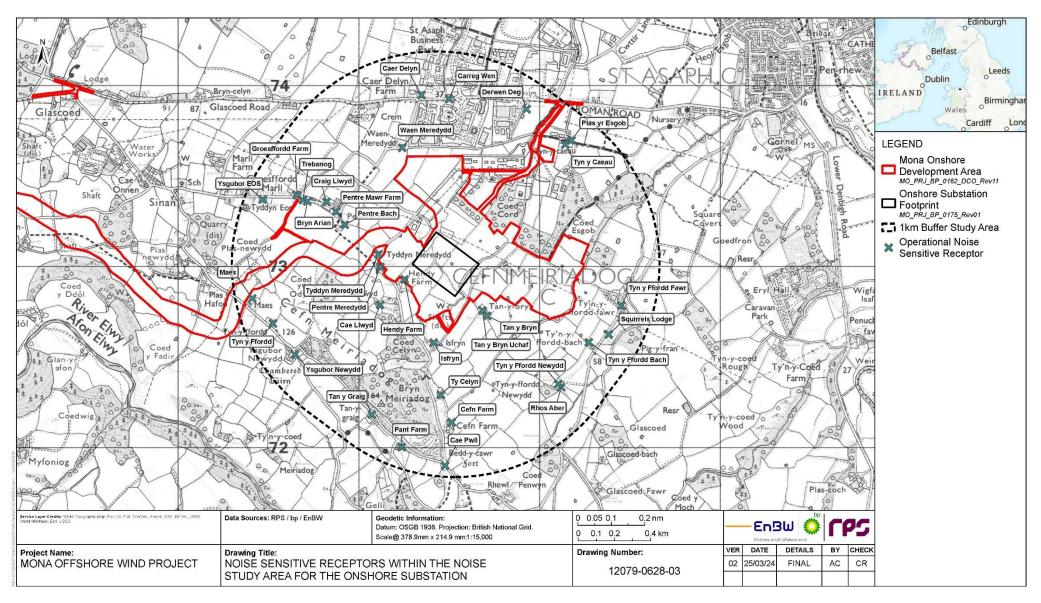


Figure 1.39: Figure 1.5 of Volume 7, Annex 9.3: Operation Noise Assessment (APP-180).